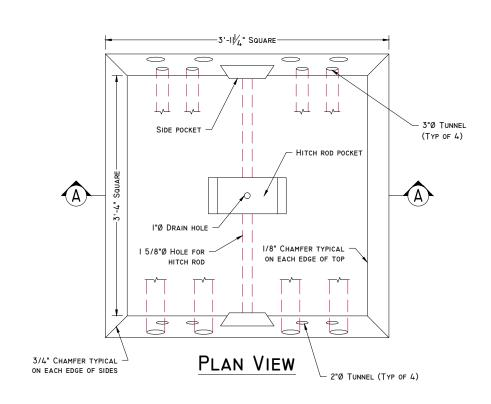
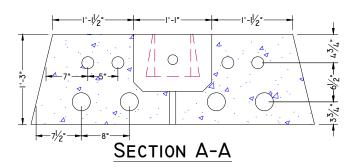



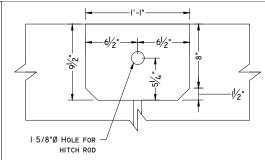
HMS 2225



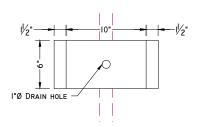




CONCEPTUAL VIEW - NTS

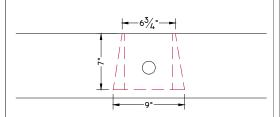


HITCH ROD POCKET ELEVATION SCALE: |" = 1'-0"



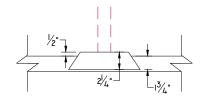
HITCH ROD POCKET PLAN VIEW

SCALE: |" = |'-0"



SIDE POCKET ELEVATION

SCALE: |" = |'-0"



SIDE POCKET PLAN VIEW

SCALE: | = | -0"

Manufacturing Notes

I.I. CONCRETE COMPRESSIVE STRENGTH: 5000PSI

I.2. AIR ENTRAINMENT: 4-6%

I.3. GRADE 60 REINFORCEMENT

I.4. STRUCTURAL FIBER REINFORCEMENT

Physical Specifications:

ACTUAL DRY WEIGHT: BUOANCY WEIGHT: 2,245 LBS 1,310 LBS

